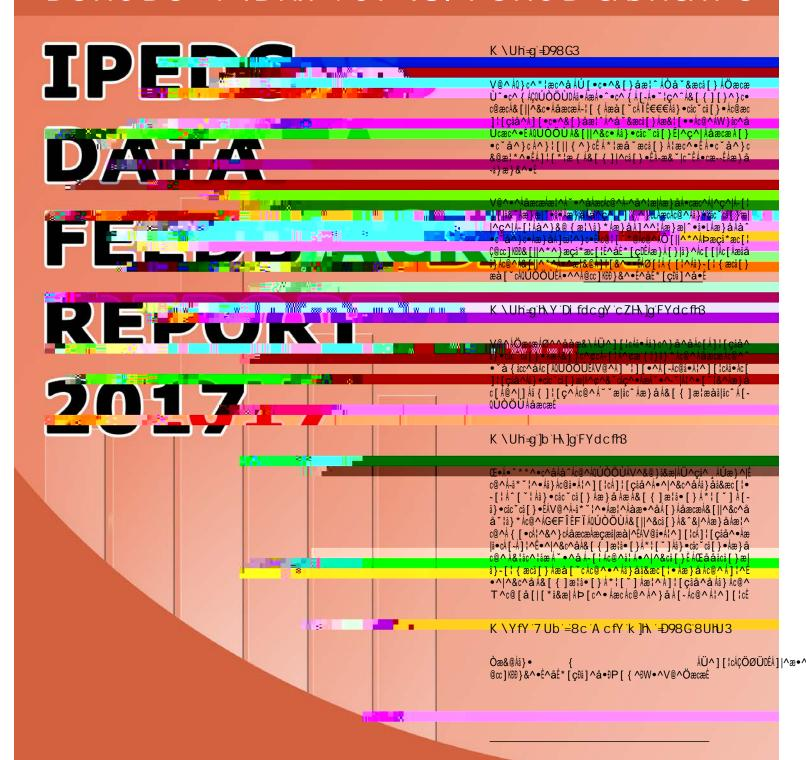
B5HCB5@79BH9F: CF'98I75HCB'GH5HGH7G





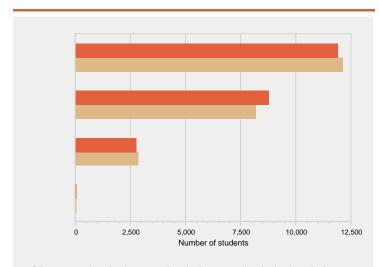


7 C A D5 F € C B ; FC I D

| Ô[{]æ¦ã•[}Á*¦[| `]ÁåæcæÁæ¦^Áã}& ` | ^å^åÁc[Á]¦[çãå^ÁæÁ&[| }c^¢cÁ~[¦Áã}c^¦] | ¦^cã} *Á^ [˘¦Áã} | •cãc ˇ cã [}q•Á•cæcã•c | á&•ÈÁQ~Á^[~¦Áã}•c | ācĭcā[}ÁåãåÁ}[cÁå^~ | ã}^ÁæÁ&˘•c[{ |
|----------------|-------------------|----------------------|------------------|-------------------|-------------------------|-------------------|---------------------|--------------|
| | | | | | | | | |

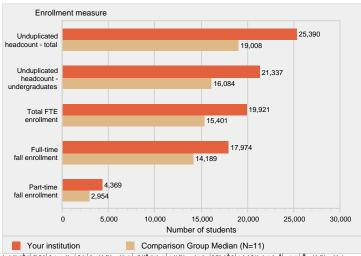
Figure 1. Number of first-time undergraduate students who applied, were admitted, and enrolled full and part time: Fall 2016

Figure 2. Pet Ú



DUVÒKIŒå {i••i[}•håæækær|^h]!^•^}c^ák[]|^h-[!ki]•cic*ci[]•ho@æckå[k][ck@æc^kæ}k[]^}
æå {i••i[}k][j&°Ekæ}åkæ]]]^kc[!*i•cEci{^Eka^*!^^9&^!ci-i&æc^*e^^\i}}*k*}à^!*!æå æc^
•c*à^}c*h[]|^EkØ[!kâ^cæi]•Ek•^^kc@^kT^c@[å[][*i&æ||D[c^•EkDki•ho@^k}*{à^!k[-ki]*eic*ci[]•ki}
c@^k&[{]æli•[}k*![*]E
ÙUWÜÖÖKKWEÜEKÖ^]ælc{^}ck[-kÖå*&æci[]£kDæci[]æjkÔ^}c^!k-[!kÖå*&æci[]kÜcæci*ci&*E
0}c^*!æ^åkÚ[•c*^&[]åæ!^kÖå*&æci[]kÖœcækÚ*•c^{{ApúÖÖÙDKAYi}c^!kG€FÎEFĨEKŒå{i••i[]*
&[{]]}^}ck

Figure 4. Unduplicated 12-month headcount of all students and of undergraduate students (2015-16), total FTE enrollment (2015-16), and full- and part-time fall enrollment (Fall 2016)



DUVÖKIØ[|kå^cæi|•k[|}&&n|&`|æci|*k-"||Eci{^\^`icæ|^}ck(ØVODK^);[||{^}ckl•^^\d`æ|&`|æci|* ØVÖki}kc@^\T^c@[å[|['i&æ|kP|c^•ckV|cæ|k@^æå&['}}ck(ØVÖEkæ)}&k-"|Ekæ|åk]æicEci{^kæi| ^};[||{^}cki}&|`å^\a|c@k`}å^!*!æå`æc^\æ)åk][•càæ&&æ|æ`!^æc^\•c`å^}c•Ek_@^}kæ]]|i&æà|^E Dki•kc@^\}`{à^\k[-ki}•cic`ci[]•ki}kc@^\&[{]æii•[]k*![`]E

ÙUWÜÓÖKKMÜÜEKÖ^]æic{^}k1_KÖå &ææi{}KEææi[}ækKÖ^}c^ik-[ikÖå &ææi[}kÛææi¢æk¢£ 0}c^*;æc^åkÚ[•(•^&[}àæ;^kOà &ææi[}kÖæcækÚ^•c^{k0ùÓÖÜKKØæ)kKG€FĨEKFGE{[}c@ O\$};[||{^}oka[{]]}^}ckæ}åkÙ];i}*kG€FĨEKØæ|kÖ};[||{^}oka[{]]}^}c

Figure 5. Number of degrees awarded, by level: 2015-16

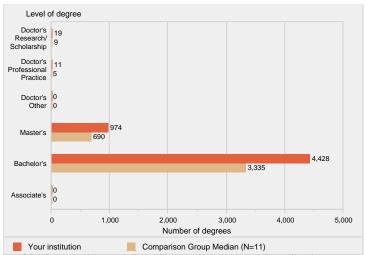
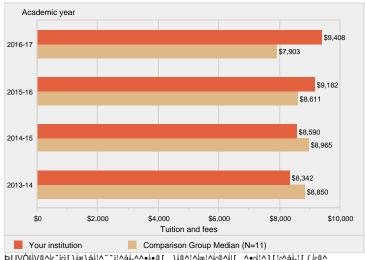


Figure 6. Academic year tuition and required fees for full-time, first -time degree/certificate-seeking undergraduates: 2013-14 to 2016-17



DUVÒKIV@^kc*äsi[}kæ}ák!^~*å!^ák^^*k*@[_}k@^!^kæi^k@^k|[_^*ok!^][lo^ák:[{ ko@^ &æo^*[ià^*k[-ki}fåi*cià&cki}f*cæc^kkæ}ák[*cf[-f*cæc^fk|Dki*ko@^k]*{ à^!k[-ki}*cic*ci[}*ki}ko@^ &[{]æ!i*[}k*:[]f

ÙUWÜÔÒMMÈÙÈIÒ^]æic {^}cl [-ÀÒå`&ææi [}ÉkÞææi [}æ|kÔ^}c^\k-[!ÀÒå`&ææi [}kÌùææi÷æ&*É 0}c^*!æc^åkÚ [•(•^&[]}æk]^IÒà`&ææi [}kÖææækÙ^•c^ { kQUÚOÖÙMkØæ||kG€FîEkû}•æc`æi [}æ| Ó@æ!æ&c^!à•æ8.•k& [{] [}^}œ`

Figure 7. Average net price of attendance for full-time, first-time degree/certificate-seeking undergraduate students, who were awarded grant or scholarship aid: 2013-14 to 2015-



DUVÒKICEÇ^!æ*^k}^cl]i&^ki=h-[!h-"||Éci {^£h-i|*cÉci {^hA^*!^08&^!ci-i&æc^6*^^\is}*

}å^!!æå*æ^h-c*ā^}c=kæ}åki=h*^}^!æc^åka*h**āciæ&ci}*ko@^kæç^!æ*^kæ{[*]*ch-åa^!æ|\$

cæc^0|[&æ|h[c^!]*{^}cÉæ}åki*ci*ci*[}æ|h*!æ}dæ}åki*&@[|æ!*@i]kæ,æ!å^åkæiäh-![{ko@^kc|cæ|\$

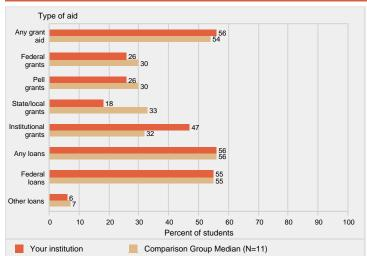
{*ch[-kæcc^}àæ}&^EkV[cæ|k&[*ch[-kæcc^}aæ)&^ki*ko@^h**{|[-{ka}]*a|i*@^ákc*isi[}kæ}åh!^~*i!^a

-^^Eha[[*-kæ]åh*]]|i**Ekæ}åko@^kæç^!æ*^h![{{kæ}åha[æ!åkæ}åh[c@^ih^o]^)*^Ek@[!

å^cæi|*Ek*^^ko@^hT^c@[a[[[*i&æ]hD[c^*EhDki*ko@^h)*{à^!h[-hi}*ci*ci[}*ki}*bis@^hk\$[]æ!i*[]

ÙUWÜÔÒKÁWÉÙÉKÖ^]ætc {^}ct_kÔà^&ædi[}kÖæædi[}ædô^}c^tk-!kÔå^&ædi]}kÚææd•d&*É Q}c^*:æc^ákÚ[•c•^&[}åæ;^kÒà^&ædi[}kÖæækÙ^•c^{kQhÚÖÖÙNKØæ||kG€FĨÉN}•dc*di[}æ tæ&c^ti•d&*k&[{]]}^}dæ}ákYi}c^tkG€FĨÉFĨÉNUc*å^}dØi}æ}&ækk[{]]}^}d

Figure 8. Percent of full-time, first-time degree/certificate-seeking undergraduate students who were awarded grant or scholarship aid from the federal government, state/local government, or the institution, or loans, by type of aid: 2015-16




DUVÒKIŒ; ^k*|æ}ckeiàkæà[ç^ki}&|`à^-k*|æ}ck[|k:@^ki}*eût|keiākæ, æ|â^āk-![{k:@^k-^â^!æ|}

*[ç^\\} {^}ck!*cœx^0|[&æ|k*[ç^\\]} {^}ck[|k:@^ki}*eö*ci[jk!Ø^â^:æ|k*!æ}c*ki}&|`á^-ki\u00|k*!æ}c*
æ}āi[@^\!k-^â^!æ|k*!æ}c*bE\$; ^k|[æ]*bi}&|`á^-k-^â^!æ|k*]æ}*eiay}āi[@^\ki]@\i00|k*!æ}c*
æ}āi[@^\!k-^â^!æ|k*!æ}c*bE\$; ^k|[æ]*bi}&|`á^-k-^â^!æ|k*]æ}*eiay}āi[@^\ki]@\i00|k*!æ}c*
æ}āi[@^\!k-^â^!æ|k*!æ}*eiay}āi[@^\ki]*eiay*eiay*eiay}āi[@^\ki]*eia

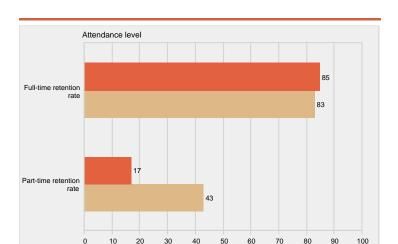
ÜÜÜWÜÖÖKÜMEÜĖKÖ^]æk:{^}ck[-kÒà~&ædi[}£kÞædi[}ækÖ^}c^!k-[ikÒà~&ædi[}kücæd•ci&•É 0}c^*:æc^àkÚ[•••^&[}åæ:^kÒà~&ædi[}kÖæœækÙ^••c^{kQùÓŎÙNKAYi}o^!kG€FÎËFÏĔkÜc~å^}c Øi}æ}&iæ|KŒiåk&[{][}^}d

Figure 9. Average amounts of grant or scholarship aid from the federal government, state/local government, or the institution, or loans awarded to full-time, first-time degree/certificate-seeking undergraduate students, by type of aid: 2015-16



•cˇ^åÅ^Á[ãåÁ}ÁAG€Jcˇ ¦ÁFÎ

Figure 12. Retention rates of first-time bachelor's degree seeking students, by attendance level: Fall 2015 cohort



Percent

ÙUWÜÖÖMKWÜÜKÖ^]æic {^}ck [-kÒá^8ææi [}kHÞææi [}æklÔ^}c^!k-[¦kÒá^8ææi [}kÜææci•ci&•É @}c^*!æc^âkÚ [•c•^&[}áæ!^kÒá^8ææi [}kÖæœækÙ^•c^{k@ÚÖÖÙNKÙ]!i}*kG€FTÉkØæ||kÒ}![||{^}c &[{][}^}c

Figure 14. Bachelor's degree graduation rates of full-time, first-time degree/certificate-seeking undergraduates within 4 years, 6 years, and 8 years: 2008 cohort

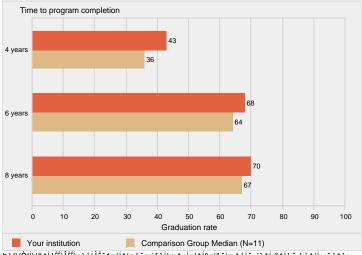
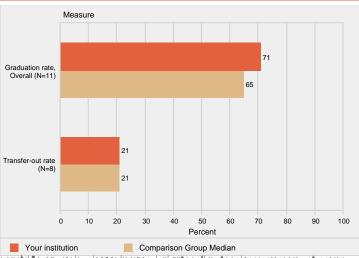
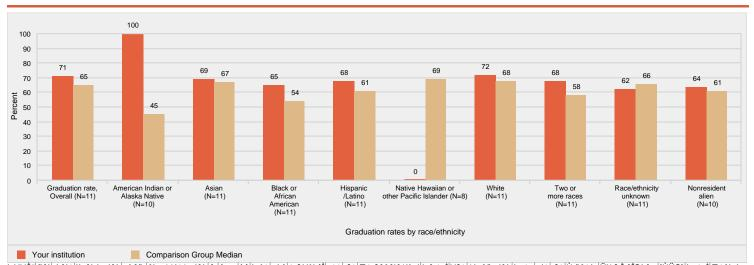


Figure 13. Graduation and transfer-out rates of full-time, first-time degree/certificate-seeking undergraduates within 150% of normal time to program completion: 2010 cohort



ÚUWÜÔÓKKWÈÙĖKÖ^]æic{^}c{-\Òà~&æai[}ÉkÞæai[}ækÅÔ^}c^id-[kÒà~&æai[}kÜœai*ci&*É Q}c^*;æc^åkÚ[•c•^&[}åæ;^kÒà~&æai[}kÖæækÜ^•c^{kQÚÓÖÜDKKYi}c^;kG€FÎËFÏЁkŐ¦æå~æai[} Úæc^•k&[{][}^}c

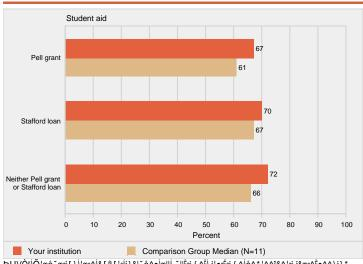
Figure 15. Graduation rates of full-time, first-time degree/certificate-seeking undergraduates within 150% of normal time to program completion, by race/ethnicity: 2010 cohort



ÞUVÒKIØ[ik{[!^ki}-[!{æi[}kæà[`chái*æ**!^*æi[}k[-kåæcækà*klæ&^kæ}åk^c@}i&à:čk•^^kc@^kT^^àiæ}

cæ|`^*k-[iko@^k&[{]æii*[}k**![`]k]i||k][ckæååic[kF€€ĀĖbki*ko@^k}`{à^\k[-ki}*cò*ċi[}*ki}*co*či[}*ki]*co*či[]*ki}*co*či[}*ki]*co*č

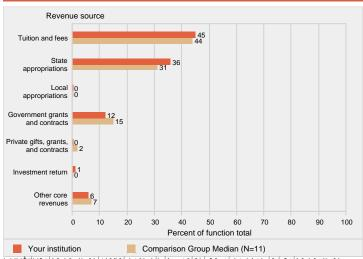
Figure 16. Graduation rates of full-time, first-time degree/certificateseeking undergraduates within 150% of normal time to program completion, by financial aid recipients: 2010 cohort



ŮUWÜÔŎĸĸWĔŬĔĸŎ^]æic{^}ċſ_kŎà~&æċſ}\$ĖÞæċċſ}æhÔ^>;^\k_[kÒà~&æċċſ}kŮcæċċ-ċ&÷ @}c^*kæc^åkÚ[•c•^&[}åæk^kÒà~&æċi[}kÖæcækÙ^•c^{kQùÓŎÙWkYi};^\kG€FÎĒFÏĔkÖ¦æà~æċi[} Üæc^•k&[{][}^}ċ

Figure 19. Percent distribution of core revenues, by source: Fiscal year 2016





DUVÒKIV@^&&[{]æli*[}*"[`]k{^âiæ}ki*hàæ*^âk[}ko@[*^k{^{à^!*k[-ko@^k&[{]æli*[}
"![`]ko@æd!^][ichijæ}&^kâææak"*i}*"ho@^k*æ{^ka&&&['}ci]**h*cæ}&ak!å*kæ*ho@^k&[{]æli*[}
i}*cic`ci[}Eko[!k{[!^ki}-[!{æci]}Ek*^^kc@^kT^c@[å[[[*i&ækkp[c^*EkÞki*ko@^k]`{à^!k[-i]}cic`ci[]*ki}ko@^k&[{]æli*[]}Ek*^kc@^kT^c@[á[[[*i&ækkp[c^*EkÞki*ko@^k]`{à^!k[-i]}

ÜÜÜÜÜÖÖKMÜÜEKÖ^]ætc {^}cl [-kÒá*&æci[}£kÞæci[}ækô^}c^!k-[ikÒá*&æci[}kÜcæci*ci&*É 0}c^*!æc^âkÚ[•c*^&[}åæ!*kÒá*&æci[}kÖæcækÙ*•c^{kpùÓÖÙMkÙ]i}}*kG€FÏÉkØi}æ}&^ &[{][}^}c

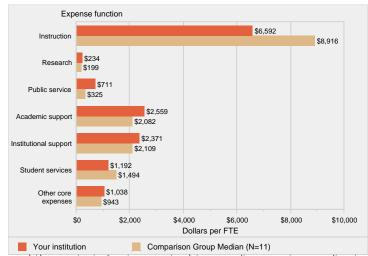
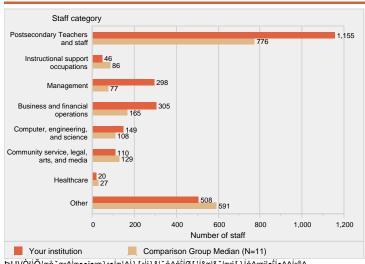


Figure 21. Full-time equivalent staff, by occupational category: Fall 2016



DUVÒKIÕi:æå *æc^kæ••i•cæ}(•+kæ:^A}[cki}&[*á^átk0[!kkæ|&*|ædi[}ká^cæi|•tk•^^kc@^ T^c@[å[|[*i&æ|kD[c^•tkDki•kc@^k}* {à^*k[-ki}•ck**di[}•ki}kc@^k&[{]ædi•[}k**[*]t** `UUWÜÔÒKKWŧÙtkÖ^]ædc{^}ck[-kÖå*&ædi[}tkDædi[}æ|kÔ^}c^*k-[!kÒå*&ædi[}kÛcæd•ck&•t 0}c^*¦æc^âkÚ[•c•^&[}àæ;^hÔå*&ædi[}kÖæcækÙ^•c^{kpùÓÖÙUKkÙ]!i}*kG€FÏtkP*{æ} U^•[*!&^•k&[{]]}^}d

Figure 22. Average salaries of full-time instructional non-medical staff equated to 9-months worked, by academic rank: Academic year 2016-17



ŬŪŪŴŨŎŎĸĬŴŧŬĖKŎ^jæic{^}ċ[¬ŀÒà^&ææi[}kPæœi[}æikÔ^}c^!k-[ikÒå^&ææi[}kiùææi•ċ&•£ 0}c^*!æc^åkÚ[•o•^&[}åæ!^kÒå^&ææi[}kÖæœækÙ^•c^{kQŪÓÖÙDKkÙ]!i}*kG€FĨĖkP~{æ} U^•[`!&^•k&[{][}^}ċ£

ÆD98G'85H5': 998657?'F9DCFH

AEck gcblb]jYfg]hmÆ

A $9H \times C \otimes C \otimes C$; = $75 \otimes B C H 9G$

Cj Yfj]Yk

V@i•Á¦^][|cki•Ààæ•^åh[}Ååæcæh•~]]|i^åhà^ki}•cic~ci[}•kc[hÚÓÖÙhå~¦i}*hG€FÎËFÏhåæcæh&[||^&ci[}h^^æ|ÈhÜ^•][}•^h|æc^•h^¢&^^å^åhJJÃh-[¦h{{[•c•*iç^^•EhÚÓÖÙhØi}•chŠ[[\Á¦^][|c•hæch<u>@cc]KB}}&^•E^åË*[çB]~à•^æ|&@B*^c]~à&æc•Èæ•]Ñ•iåM€F€</u>h]|[çiå^h•[{^hi}~[!{æci[}h[}hæ**!^*æc^

AEck gcbil b]j Yfg]lm/E

U ~c&[{ ^Á T ^æ• ~;^•ÁÖæcæ

:]bUbWW

Ô[¦^ÁÜ^ç^} ~^•

Ô[!^Á!^ç^} ~^•Á-[!Á] ~à|à&Áà} •câc~câ[} •Á!^][!câ} *Á~}å^!ÁÕŒÙÓÁ•cæ}åæ!å•Áà}&[~å^Ác~ácā[} &æ}åÁ-^^•LÁ~[ç^!} {^}cÁÇ-^å^!æ|ÉÁ•cæc^ÉÁæ}åÁ|[&æ|Dæ]]![]!àæcâ[}•Áæ}åÁ[]^!æcâ} *Á*!æ}c•Đ&[]c!æ&c•LÁ]!àçæc^Á*ā-c•ÉÁ*!æ}c•ÉÁæ}åÁ&[]c!æ&c•ÁÇ]!àçæc^Á[]^!æcâ}*Á*!æ}c•Đ&[]c!æ&c•LÁ]!àçæc^Á*ā-c•ÉÁ*!æ}åÁ&[]c!æ&c•ÁÇ]!àçæc^Á[]^!æcâ}*Á*!æ}c•Đ&[]c!æ&c•LÁ]!åçæc^Á*ā-c•ÉÁ*!æ}åÁ&[]clæ&c•ÁÇ]!àçæc^Á[]^!æcâ}*Á*!æ}c•Đ&[]c!æ&c•LÁ]!åçæc^Á*ā-c•ÉÁ*!æ}åÁ&[]clæàc³+Á*!æ}c•Đ&[]c!æ&c•LÁ]!åçæc^Áå}&câçãcâ^•LÁà}ç^•c{^}CA^£A\$&}&[}c@^!Á[]^!æcâ}*Áæ}å

GHJZZ

ØVÒÁÙcæ~~

V@^Á~`||Ēcā {^Ē^``āçæ|^}cÁÇØVÒDÁà^Á[&&`]æcā[}æ|Á&æc^*[¦^Áē•Á&æ|&`|æc^åÁà^Á•` { {ā}*Ác@^Ác[cæ|Á}` {à^¦Á[-Á-`||Ēcā {^Á•cæ--Áæ}åÁæåå}*Á[}^Ēc@ā¦åÁ[~c@^Ác[cæ|Á}` {à^¦Á[-Á]æ¦ēcā {^Á•cæ--ÉAŌ¦æå*æc^Áæ••ā•cæ}c•Áæ¦^Á}[cÁā}&|`å^åÉ

Ò ~ œc^åÁQ} •c; ~&cā[}æ|ÁÞ[}ËT^åä&æ|ÁÙcæ~ÁÙæ|æ;ā^•

Ùc ~å^}cĒc [ĒØæ& ~[c ^ÁÜæcā [

5XX]h]cbU``AYh\cXc`c[]WU``±bZcfaUh]cb

Όååċå[}æ|Åå^-å}åċå[}•Á[-Áçæ¦åæà|^•Á*•^åÅå}Åc@å•Á¦^][¦cÁ&æ}Åà^Á-[`}åÅå}Åc@^ÁQÚÒÖÙÁ[}|å}^Á*|[••æ¦^Áæçæi|æà|^ÁæcÁc@å•Á]¦[çåå^åÁ|å}\@cc]•KĐĐ•`¦c^^•É}&^•É*ÅĖ*[çĐã]^å•ĐXà•Õ|[••æ¦^CE||Éæ•]¢Ė